A SERVICE OF HOMEWORKS TRI-COUNTY ELECTRIC COOPERATIVE

November/December 2010



- **Listening To You**
- **Noble Centennial Farm Honored**
- 29 Keep Access Open For Service



FOR A LIMITED TIME RECEIVE:









CALL TODAY 1.877-466-5258

WWW.INFINITYDISH.COM

WE ARE OPEN 7 DAYS A WEEK 8 AM - MIDNIGHT EST - SUNDAY 9 AM - MIDNIGHT EST OFFER ONLY GOOD TO NEW DISH SUBSCRIBERS - SE HABLA ESPAÑOL



Scan this QR Barcode with your phone and learn more about our promos!



Get FREE barcode scanning software at: www.i-nigma.mobi

November/ December 2010 Vol. 31, No. 1

Editor

Gail Knudtson

Assistant Editor **Doug Snitgen**

Design Editor
Cindy Zuker

Ad/Recipe Assistant
Jennifer Hansen

Publisher
Michael Peters

Editor Emeritus

Mike Buda

Michigan Country Lines, USPS-591-710, is published monthly, except August and December, with periodicals postage paid at Okemos, MI, and additional offices. It is the official publication of the Michigan Electric Cooperative Association, 2859 W. Jolly Rd., Okemos, MI 48864.

Subscriptions are authorized for members of Alger Delta, Cherryland, Cloverland, Great Lakes, HomeWorks Tri-County, Midwest Energy, Ontonagon, Presque Isle, and Thumb electric cooperatives by their boards of directors. Subscriptions are \$6 per year.

Postmaster: send address changes to Country Lines, 2859 W. Jolly Rd., Okemos, MI 48864.

Letters to the editor should be sent to the same address. Phone 517-351-6322. Email: knudtson@countrylines.com.

Association officers are **Brian Burns**, PIE&G, chairman; **Ken Swope**, Midwest Energy, 1st vice chairman; **Tony Anderson**, Cherryland, 2nd vice chairman; **Eric Baker**, Wolverine Power, secretarytreasurer; and **Steve Boeckman**, Great Lakes Energy, past chairman. **Michael Peters** is president and CEO.

Unsolicited letters, photos and manuscripts are welcome. *Country Lines*, however, will not be responsible for their safe keeping or return

The appearance of advertising does not constitute an endorsement of the products or services advertised.

Display ad representatives:

Michigan–Al Mateus 877-649-5620 National Country Market 512-441-5200

Change of Address: Please notify your electric cooperative. See page 4 for contact information.









1 An Emphasis on Efficiency

Energy efficiency remains key to how electric co-ops will keep electricity affordable. Megan McKoy-Noe

12 Our First Snow Trail
The Muncie Lake Pathway was the first designated State Forest trail for hiking and skiing. *Don Ingle*

Slaying Energy Vampires

Several devices inside your home may be consuming electricity even when they are switched off. *Brian Sloboda*

COLUMNS

- **Comment** *Michael Peters* Efficiency means more when it's your dime
- 16 Our Kids Linda Wacyk
 Help for 'shut-down' learners
- 21 Gardening Neil Moran A gardener's wish list
- Humidifiers cool air, energy bill
- **Going the Distance*** *Kris Wetherbee* Long distance learning is popular
- Ramblings Mike Buda Thanks & Giving

*Not in all editions

Pages specific to your electric utility are: 1,4-5,8,25,28-29,32

DEPARTMENTS

- 6 Readers' Pages
 Deer season, LED lighting, letters,
- 18 Home Cooking
 All-time Country Lines favorites
- 24 Wolverine Power*
 Wolverine joins small
 nuclear reactor development
- 26 Classifieds from readers





COVER*

Cross-country skiing around Traverse City.

Photo-Traverse City Convention & Visitors Bureau



Blanchard office:

3681 Costabella Avenue Open 8 a.m.–5 p.m. Monday-Friday

Portland office:

7973 E. Grand River Avenue Portland, MI 48875 Open 8 a.m.-5 p.m. Monday-Friday

Electric bill/account questions: 517-647-7556 or 1-800-562-8232 Service questions/outages: 517-647-7554 or 1-800-848-9333 (24 hours for emergency calls)

Tri-County Propane: 1-877-574-2740 Rural TV/DIRECTV: 1-800-293-7112 WildBlue 1-800-668-8413

www.homeworks.org E-mail: tricoenergy@homeworks.org

Board of Directors

District 1 — Philip Conklin

5130 W. Gresham Hwy. Charlotte, MI 48813 517-726-0127; pconklin@homeworks.org

District 2 — Wayne Swiler

Vice-Chairman 11750 Ainsworth Rd. Lake Odessa, MI 48849 616-374-3141; wswiler@homeworks.org

District 3 — Carl Morton

Chairman 11280 Eden Trail Eagle, MI 48822 517-626-2258; cmorton@homeworks.org

District 4 — Laverne Hansen

Secretary-Treasurer 1190 E. M-46 Hwy. Edmore, MI 48829 989-427-5851; Ihansen@homeworks.org

District 5 — Cara Evans

10180 Roosevelt Rd. Bannister, MI 48807 989-862-5590; cevans@homeworks.org

District 6 — **Ed Oplinger** 10890 W. Weidman Road

Weidman, MI 48893

989-644-3079; eoplinger@homeworks.org

District 7 — Dean Floria

1163 Taft Rd. Remus, MI 49340 989-382-5230; dfloria@homeworks.org

Editor: Jayne Graham, CCC

Manager's Message Mark Kappler



Communicating Both Ways

haring information and listening to you are both important.

About the time you find this in your mailbox, the political winds of the November elections will be calm again. Now, we just have to wait and see who will do the best job of working for us and communicating with us to move our country, state and local governments forward.

Please notice—that was "communicating with us," not "to us." Any successful relationship—whether it's your family, job, government or your electric cooperative—has to start with two-way communications.

For instance, mailing you *Michigan Country Lines* magazine each month does no good if you don't read it and sometimes act on the information that's provided. Bake a recipe, visit a Michigan site, get outdoors, and attend a co-op meeting!

Those of you who have attended HomeWorks Tri-County meetings in the past have heard us say that we need your thoughts and opinions. Your comments and compliments, even your complaints, definitely shape what we do to serve you.

At our district membership meetings each May, we try to establish that two-way dialogue by presenting a simple operations and financial report, and leaving time for questions. We also make sure our staff is available before and after each meeting for one-on-one conversations.

We've involved more members than ever in the democratic process, with the officers elected each year by members at the district meetings. These people are members like you, who've volunteered to take on a leadership role by running their district's annual meeting, and by serving as the nominating committee every three years.

We now hold a district officer training meeting in conjunction with a board meeting each year that helps them learn what board members do and what qualities are needed in the candidates they nominate for election to the board.

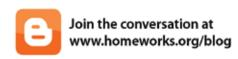
If you look to the left of this column, you'll see a listing of your board of directors, complete with mailing addresses, email addresses, and phone numbers.

Your board members are not some anonymous group of people in a distant city; they are your neighbors, with many of the same concerns you have. They expect to hear from you when you have a question or issue, and they will make sure your concerns are heard at the board table as decisions are made.

We also use telephone surveys, monthly survey cards, even trends in the telephone calls we receive, to find out what you're thinking.

This is your electric co-op, and we know serving you better happens when we listen to you. Don't be shy—share your concerns and your compliments whenever you can!

Mark Kappler General Manager



Notice to Members of HomeWorks Tri-County Electric Cooperative Tariff and Fee Changes Effective Jan. 1, 2011

The HomeWorks Tri-County Electric Cooperative Board of Directors adopted the following changes to the cooperative's tariffs and fees at a Special Open Meeting held Sept. 27, 2010, in accordance with P.A. 167.

- 1) The 2011 Power Supply Recovery Factor was set at \$0.00195, based on annual cost forecasts from Wolverine Power Cooperative.
- 2) Fees charged as contributions in aid to construction of new services were increased to more closely reflect actual costs of service. The initial connection fee was increased from \$50 to \$75, and the cost for additional footage for residential primary and secondary lines, both overhead and underground, from the existing line were increased. General service and large power construction fees were similarly increased to reflect actual costs.
- 3) Charges for cable TV and telephone companies to attach their lines to the cooperative's utility poles were increased from \$3.74 to \$6.50 per attachment point per year and will be reviewed annually.
- 4) The interest rate paid on billing deposits for residential accounts was revised to that paid for commercial accounts, tied to the U.S. Treasury EE bond interest rate which is adjusted periodically, currently 1.4 percent.

For specific details on any HomeWorks tariffs or fees, please call 800-562-8232 or visit homeworks.org.



November/December 2010 5

Deer Season Alerts: Disease & Safe Driving

Michigan is among the top states in the nation in almost every hunting category, with more than 800,000 licensed hunters who contribute \$2 billion annually to our economy.

But Michigan State University (MSU) wildlife outreach specialist, Jordan Burroughs, says hunters, wildlife enthusiasts, and even drivers need to remember a few safety tips during deer season.

The Michigan Department of Natural Resources and Environment (DNRE) confirmed a diagnosis of epizootic hemorrhagic disease (EHD)—an often fatal viral disease found in cud-chewing animals such as wild deer and elk-in three Michigan counties last month.

There is no known effective treatment or control for EHD. Symptoms of the disease include sudden onset, loss of appetite, fear of humans, progressive weakness, excessive salivation, rapid pulse and respiration, and unconsciousness.

While there is no evidence



that humans can get EHD, property owners and hunters who discover deer they suspect died of this should report it to the nearest DNRE office. Baiting and feeding deer is prohibited in the entire Lower Peninsula.

A helpful 48-page booklet called "Michigan Venison: How to Field Dress, Butcher, Prepare, Cook and Preserve," is available through MSU Extension by visiting bookstore.msue.msu.edu. The cost is \$2.25, and it includes 15 venison recipes.

Sept. photo

Driver Safety

There are about 60,000 vehicle/deer crashes in Michigan every year, with the largest percentage occurring in the fall.

Knowing how to react to deer that appear on or next to the road is critical to driver safety. Statistics from the Michigan Deer Crash Coalition show that in most of these crashes, deaths and injuries occur when drivers veer from their lane, hitting another vehicle or a fixed object. The number one rule is: Don't veer for deer.

"The best thing to do if you see a deer while driving is to slow down," Burroughs explains. If a crash is unavoidable, remember the following:

- Don't swerve
- Brake firmly
- Hold onto the wheel
- Stay in your lane
- Bring your vehicle to a controlled stop.

Deer season runs from now until Jan. 1, depending on where you are hunting and the type of deer, and what firearm you use. Visit michigan.gov/ hunting or call your local DNRE office for seasonspecific and license rules, or for more information on EHD.

For information on safe driving during deer season, visit michigandeercrash.org.



Light up holiday savings with LEDs

Decorating with lights this holiday season? Consider light-emitting diodes (LEDs). They cost more initially but last twice as long as traditional lights, and you'll recover the difference in three to four vears.

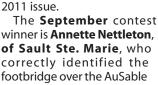
- Efficient, LEDs use between 1 kWh and 3 kWh of energy, compared to between 12 kWh and 105 kWh for traditional lights, saving \$11 every holiday season.
- Durable. LEDs last about 4,000 hours. They're also made of plastic and less likely to break.
- Don't want to use LEDs? Consider trimming back the number of hours your traditional lights are on to six hours or less each day.



MYSTERY PHOTO

Everyone who identifies the correct location of the photo below by **Dec. 10** will be entered in a drawing for a \$50 coupon redeemable for electricity from your electric cooperative.

Call in your entry to Country Lines at 517-351-6322, ext. 306, email jhansen@ countrylines.com, or mail it to Country Lines, 2859 W. Jolly Road, Okemos, 48864. Include your name, address, phone number and co-op. The winner will be announced in the January



winner is Annette Nettleton, of Sault Ste. Marie, who correctly identified the footbridge over the AuSable River in Grayling.



6



More On Wind Power

I have read several articles on wind power, such as the one penned by Mr. Bob Gibson ("Wind and Basic Math," Sept.), in the Michigan Country Lines that we receive. They all allude to having a home wind turbine connected to an electric grid, such as Great Lakes Energy, Consumers Energy, etc. Are there codes or laws that prohibit someone from having a wind turbine just for their own use and not connected to the local power company? I am more interested in that, as opposed to the complicated method of hooking to a power grid.

I have no desire to sell power, just make power for my own use. I'm well aware that the wind does not always blow enough to produce enough power to sustain all appliances, however, where I am located, I do believe that it would be sufficient. Nevertheless, I would like information on that type of wind turbine. It would be beneficial if you might publish another article on the subject, addressing the home wind turbine for personal use only.

Thank you. I enjoy your magazine very much.

– Bonnie Kenzie, Jackson

While there are no rules prohibiting the installation and use of a wind turbine for homes, there are state electrical



code requirements for wiring the system and if your house is hooked up to the utility, there must be a switch device installed to prevent the backfeeding of electricity from the turbine onto the utility's system.

The installation and hookup would have to be approved by your local electrical code inspector. This is a critical safety requirement to protect lineworkers and others as they work on the utility's distribution system. We also strongly recommend using a licensed electrical contractor that specializes in the installation of home-sized wind turbines.

As for where to find an appropriately-sized wind turbine or contractors that install such systems, the best source of information is through the website sponsored by the Michigan departments of Environmental Quality and Energy, and Labor and Economic Growth, found at michigan.gov/dleg/0,1607,7-154-25676--,00.html.

- Mike Peters

Sam (*Letters*, Sam Simonetta, Oct.) does not say what the cost of the 126-foot turbine was for him. He also said that

he has to use available electric power to heat his water heater. My question would be, 'What does he use when there is no wind?' Also, 'What does he use to heat his house in the winter? Does he know that wind turbines only contribute 1 to 2 percent of the electric power in the U.S.?'

Maybe Sam needs to come up with an alternate power other than wind or solar in Michigan. If everyone in Michigan had wind turbines and the need for fossil fuel plants closed down and we lost the wind power, where would we be?

Maybe Sam doesn't understand that fossil fuel and nuclear power plants take days to start up—there is no switch that the power plant can turn on to produce power immediately.

Wind or solar power are not the answer in Michigan. What we need is cleaner use of fossil fuels and nuclear power that have safe and reliable performance.

John Bounker, Interlochen

Car Wars Response

In response to "Car Wars" (*Letters*, Mike Obrigewitsch, Sept.): I live in Michigan, home of the "Big Three." When the domestic car companies are doing well, Michigan does well. Why support some southern state or foreign country? My

Chevy Traverse was built in Lansing. Support Michigan, not some southern state or foreign country. There are a lot of good-paying jobs in the automobile industry. Let's keep them here in Michigan.

- R. Luther, Caro

Send Us Your Favorite Recipes:

SAUSAGE: by Dec. 10

BUDGET-FRIENDLY:

by Jan. 10

CHEESE:

by Feb. 10

Mail to: Recipe Editor, Country Lines, 2859 W. Jolly Road, Okemos, MI 48864, or email jhansen@countrylines.com

Recycled Paper

Michigan Country Lines is now printed on recycled paper from FutureMark Paper, which taps the "urban forest" of waste paper thrown out in Chicago every day. Using recycled paper reduces the carbon emitted in paper production, the paper deposited in landfills, and water and air pollution. The energy to produce recycled paper is about one-half the amount required to make paper from pulp.

Statement of Ownership, Management and Circulation (required by U.S.C. 3685)

1. Publication Title: Michigan Country Lines. 2. Publication No.: 591-710, 3. Filing date: 10/1/10. 4. Issue frequency: monthly, except August and December. 5. No. of issues published annually: 10. Annual subscription price: \$6. Complete mailing address of known office of publication: Michigan Electric Cooperative Association, 2859 W. Jolly Rd., Okemos, MI 48864. 8. Complete mailing address of headquarters or general business office of publisher: 2859 W. Jolly Rd., Okemos, MI 48864. 9. Full names and complete mailing address of publisher, editor, and assistant editor: Michael Peters, Gail A. Knudtson, Douglas Snitgen, 2859 W. Jolly Rd., Okemos, MI 48864. 10: Owner: Michigan Electric Cooperative Assoc., 2859 W. Jolly Rd., Okemos, MI 48864. 11. Known bondholders, mortgagees, and other security holders owning or holding 1 percent or more of total amount of bonds, mortgages, or other securities: None. 12. Tax status: Has not been changed. 14. Issue date for circulation data below: Oct. 2010 15. Extent and nature of circulation:

	Avg # of copies each issue during preceding 12 mo.	
A) Total No. of copies	229,733	185,140
B) 1) Paid and requested circulation	226,786	182,606
C) Total paid and requested circulation	226,786	182,606
D) 1) Free distribution by mail	637	659
4) Free distribution outside mail	2,310	1,875
E) Total free distribution	2,947	2,534
F) Total distribution	229,733	185,140
G) Copies not distributed	0	0
H) Total	229,733	185,140
I) Percent paid and/or requested circ	98.7%	98.6%
16. Publication of statement of ownership	: November 2	010
17. Signature and title of editor: Gail Knud	dtson	

Rounding Up **Helps Families**

ach month, when you round up your Tri-County Electric bill to the next dollar, your small change makes a big difference in someone's

In September, you helped families keep a roof over their heads, gave infants a safe start in life, and helped senior citizens enjoy a hot, nutritious meal.

The Tri-County Electric People Fund made five grants totaling \$7,500 on Sept. 28, including:

- ▲ \$1,500 to M-46 Tabernacle Pantry, Riverdale, for food pantry expenses;
- ▲ \$500 to Mt. Pleasant First Church of the Nazarene, for diapers to stock their baby pantry;
- ▲ \$2,000 to Morton Township Library, Mecosta, to help buy a quickreference information kiosk, consisting of four stand-up computer stations, for their expanded and renovated libary building;
- ▲ \$1,000 to an Ionia County family to help with heating expenses; and
- ▲ \$2,500 to another Ionia County family to assist with housing expenses.

Grants are made possible by donations from Tri-County Electric members who round up their monthly energy bills. The difference, averaging less than 50 cents per year, is granted to individuals and community groups in need throughout mid-Michigan.

How To Apply For a Grant

Write to 7973 E. Grand River Avenue, Portland, MI 48875, We'll send you an application form, grant guidelines, and other on the helpful information. You'll also find information and application forms on our website at **homeworks.org**.

How You Can Help

Tri-County customers can opt in or out of the voluntary Operation Round Up program at any time. Just enclose a note with your bill payment, or call us at 1-800-562-8232.



Director and Leadership Courses Completed

Board member Ed Oplinger, left, and chairman Carl Morton were recently honored by the National Rural Electric Cooperative Association. Oplinger completed the requirements for a Credentialed Cooperative Director certificate, while Morton took the next level of courses to earn the Board Leadership certificate.

Your Board In Action

Meeting at Portland Sept. 27, your board of directors:

- ► Heard a report on Energy Optimization projects and how the co-op is on track for meeting 2010 goals.
- ▶ Toured the Portland office renovation project to review progress.
- ▶ Reviewed Key Ratio Trends compiled by the Cooperative Finance Corporation from 2009 financial statements, comparing HomeWorks' statistics with previous years, to all U.S. electric co-ops, to Michigan electric co-ops, and to co-ops of a similar size.
- Learned the 2011 Annual Meeting will be held at the Comfort Inn Conference Center in Mt. Pleasant, after a review of possible facilities throughout the cooperative's service
- ▶ Read and approved "Board Policy 206 - No Smoking," and "Board Policy 207 -Workplace Violence."
- ▶ Reviewed August 2010 financial statements and learned there were 123 new members for the month.
- ► Acknowledged the August safety report, with three safety meetings listed.



- - amount Your gift can also be

Available in any

- applied directly to an account • Call 800-562-8232
- or stop by either HomeWorks office to start gifting!

Energy Efficiency Means More When It's Your Dime!

elley, my 22-year-old daughter, moved to Washington, D.C., after graduating from Michigan State University this past May. The fact that she left Michigan to find a job is another issue, so my current topic of discussion with her is energy efficiency (and how all the "preaching" in the world can't take the place of having to pay your first utility bill).

When it's your money, you look at how it's spent much differently than when it's OPM—other people's money—and in this case, mom and dad's. I remember having a discussion with her about taxes and FICA after she got her first real paycheck in high school. She asked, "Who is FICA and why did they get money out of my paycheck?"

Kelley has an apartment in a former brownstone house that was divided into three separate apartments. The gas bill is split equally between the apartments, but the electric is billed separately, based on actual usage. After a few months, she finally got her first electric bill, for about \$200. WOW! Her surprise over that bill and how much electricity costs in Washington, D.C. (about 15 cents per kilowatthour), led to a discussion about energy efficiency and how much it costs to run appliances, keep the lights on, or run the air conditioner.

For instance, she now understands that leaving a 60-watt lightbulb on for 12 hours a day costs her about \$3 per month. I asked her questions such as, "How many

lights do you have in your apartment? How many do you leave on over an extended period of time? Switch off the light when you leave the room or go to bed and you can cut usage in half. Switch those lights to a CFL and the same amount of light costs you only about \$1 monthly, per bulb.

I can't imagine living in D.C. without air conditioning, and neither can Kelley. But the cost to run a medium-sized window air conditioner is about \$100 per

month if you leave it on 24 hours per day. Maybe coming home to a cool apartment is not as important as the money you can save if you turn it off or turn the thermostat up significantly. Then, when you get home, turn it to a reasonable setting to cool off the apartment and you can cut the bill about \$60 per month.

I also asked her, "Do you leave the computer on 24 hours per day?" If so, that costs about \$15 per month. If you turn it on only when you need it, you would probably cut your bill by \$10 per month. "Do you have an entertainment center?" You probably leave it plugged in 24/7, like most people.

Well, my daughter was surprised to learn that many appliances still use energy



Michael Peters is president and CEO of the Michigan Electric Cooperative Association. His email address is mpeters@ countrylines.com.

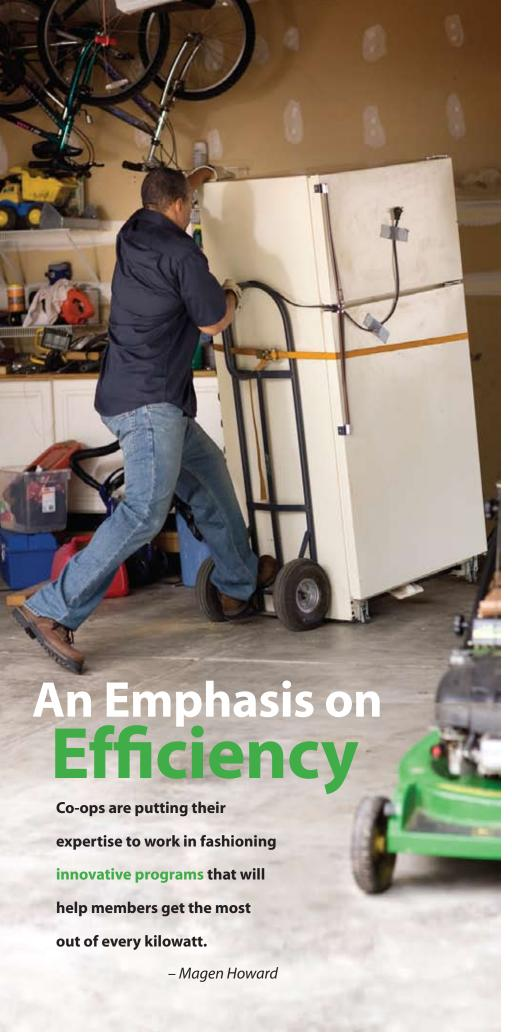
even when they are turned off. A study reported in Science Daily found that the average home has about 20 appliances that use electricity even when they are turned "off." Off may not really mean "off" when it comes to electricity use. The answer is Smart power strips (see story, p. 14), which shut off the power to the appliance completely when it senses a drop in demand and then turns it on when demand increases (when you turn the appliance on). This can save you quite a bit, depending on what you

plug into the Smart Strip.

We talked about a few other options, such as using a fan more often instead of the air conditioner, checking the cost of a smaller, newer refrigerator, getting rid of the plasma TV and getting a smaller LCD model, etc. I think she was actually listening, unlike when she lived at home and I reminded her to turn off a light or the TV when she left the room, or to shut the door to the garage.

Yep, there is no education better than experience. Now that she can "experience" an electric bill each month, I'm guessing she will better remember my "ranting" at her when she lived at home. I can't wait to talk with her this winter about her gas bill.





ou're probably familiar with the concept of energy efficiency—doing more with less electricity. Some even call efficiency the "fifth fuel"—behind coal, nuclear, natural gas and renewables—to show its importance in the mix of technologies that produce power for our nation.

Energy efficiency benefits both electric coops and their consumers. When members use less energy, they help keep their individual electric bills affordable and reduce the overall demand for power. That, in turn, delays the need for co-ops to build new generating plants and saves everyone money.

Due to various efficiency measures, per capita energy consumption by electric co-op members has grown less than 1 percent annually since 1978, despite an explosion in computers and other home electronics. Before that date, average residential electricity use by co-op consumers increased by about 7 percent each year, according to information from the federal Rural Utilities Service and the National Rural Utilities Cooperative Finance Corporation, a supplemental lender to electric co-ops.

A key piece in this trend has been the introduction of national energy efficiency standards for appliances. In the early 1970s, the amount of energy a refrigerator, for example, used depended on its design and the amount of built-in insulation. Due to ever-higher energy efficiency standards since then, the typical fridge today consumes 75 percent less electricity than in 1975—even though the average unit size has grown from 18 cubic feet to 22 cubic feet, according to the U.S. Department of Energy (DOE).

"Appliances consume a huge amount of electricity, so they provide enormous potential to both save energy and take pressure off consumers' pocketbooks every month," explains DOE Secretary Steven Chu.

The Energy Star® program has also played a role in raising the bar for energy-efficient appliances and electronics. Launched in 1992 by DOE and the U.S. Environmental Protection Agency, Energy Star-rated products in over 60 categories deliver the same or better performance as comparable models while using less energy and saving money.

Helping You Save

Electric co-ops have long been in the business of energy efficiency—it's a natural extension of their business model.

"Unlike investor-owned utilities, not-for-

profit, consumer-owned electric co-ops aren't structurally motivated to sell more kilowatthours," observes John Holt, senior manager of generation and fuels for the National Rural Electric Cooperative Association (NRECA), the Arlington, VA-based service organization of more than 900 electric co-ops across the U.S. "Co-ops, to deliver a safe and reliable supply of electricity at an affordable price, strive to maximize use of existing resources and infrastructure."

He adds: "Efficiency can help co-ops temporarily head off the need for constructing new generation. The biggest payoff comes from consumers switching to more energy-efficient geothermal heat pumps, lighting and appliances, combined with improved power plant efficiencies and expansion of load management programs that reduce electricity purchases during times of peak demand when power costs skyrocket."

According to NRECA surveys, 93 percent of co-ops conduct energy efficiency educational efforts such as holding public meetings and seminars; publishing reams of information in statewide consumer publications, local newsletters, bill stuffers and websites; broadcasting radio and TV ads; and even launching a sweeping promotional campaign, "TogetherWeSave.com."

Almost 80 percent of co-ops offer residential energy audits and 66 percent offer commercial and industrial audits, as well. Depending on a home's age and upkeep, savings from acting on an audit's recommendations can be significant. Brian Sloboda, senior program advisor for NRECA's Cooperative Research Network, predicts that most co-op members will see bills at least 5 percent to 10 percent lower—"amounts that far outpace anything spent."

To encourage consumers to implement efficiency steps, about one-half of all co-ops provide financial incentives—such as low-or no-interest loans for upgrades, leases on efficiency-related equipment, or ownership/maintenance of standby generators to reduce power use when consumption spikes. More than 40 percent offer efficiency and weatherization services, including selling and installing high-efficiency lighting systems, electric water heaters, geothermal and air-source heat pumps, insulation and Energy Star appliances, while roughly 50 percent include interactive energy use calculators on their websites.

Most co-ops are taking advantage of recent technology advancements, too: upgrading

power lines, replacing older transformers, using advanced equipment to control voltage fluctuations, and deploying advanced metering devices. Others are encouraging consumers to change out traditional incandescent lightbulbs with energy-efficient compact fluorescent lamps (CFLs).

"Co-ops are doing everything they can to keep consumers' electric bills as low as possible, and energy efficiency is a big help,"

"Energy efficiency remains key to how electric co-ops will keep electricity affordable in the face of rising prices."

Holt remarks. "You continue to use the same products at your home, but at a lower cost. The lights are on, the air conditioner is running, but they're more efficient, so you use less electricity."

And co-op members are answering the call. A recent NRECA study showed a majority taking low-cost or no-cost energy-saving steps like turning off lights when they leave a room, turning their thermostat up in summer and down in winter, replacing incandescent bulbs with CFLs or light-emitting diodes, adding weatherstripping around doors and windows, and only running the dishwasher or washing machine with a full load.

Looking to the Future

According to the DOE, if every American household replaced one incandescent bulb with a CFL, our nation would save enough electricity to light 3 million homes and save over \$600 million a year.

And that's just lightbulbs. The Palo Alto, CA-based Electric Power Research Institute (EPRI), an independent, nonprofit research and development group that counts electric co-ops as members, sees massive potential for savings if energy efficiency initiatives are enacted nationwide.

"The achievable potential at the low end—what we call realistic—is 236 billion kilowatthours saved by 2030, roughly five times the present electricity consumption of the New York City metro area [annually]," states Omar

Siddiqui, EPRI program manager for energy efficiency. "At the high end is a reduction of 382 billion kilowatt-hours by 2030."

Efficiency's greatest impact will likely come from advances in commercial lighting, commercial office equipment—particularly information technology components like servers and data centers—and home electronics.

"Large screen televisions, game consoles, laptops to cell phones—where there isn't a strong efficiency standard now in place—opens up opportunities for efficient versions that result in significant savings," Siddiqui points out.

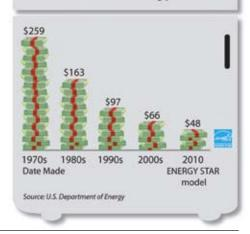
To uncover your own opportunities to save energy and money, call your electric co-op or visit their website. You can also visit togetherwesave.com, sponsored by Touchstone Energy® Cooperatives, the national branding program of electric co-ops, and discover small ways to keep your electric bills affordable.

"Energy efficiency remains key to how electric co-ops will keep electricity affordable in the face of rising prices," says NRECA CEO Glenn English. "Co-ops are putting their expertise to work in fashioning innovative programs that will help members get the most out of every kilowatt."

Sources: Cooperative Research Network, NRECA Market Research Services, Electric Power Research Institute, U.S. Department of Energy, Rural Utilities Service, National Rural Utilities Cooperative Finance Corporation.

The Cost of Cool Food

If your fridge dates from the 1980s, you could save more than \$100 each year by replacing it with an ENERGY STAR qualified model. Compare the average annual electricity costs for refrigerators manufactured in the following years:





Our First Snow Trail

Muncie Lake State Forest Pathway was our state's first designated 'quiet area' for hiking and skiing. **Don Ingle**

he marching orders came from the Department of Natural Resources (DNR, now Department of Natural Resources and Environment)
Forestry Division headquarters back in the '70s: "Lay-out and build a trail, to be called a 'pathway,' for hikers, skiers or snowshoers' use."

Forester Dan Bonner was a good "soldier" and followed those orders. In charge of the State Forest unit around the Traverse City area, he set out to develop such a trail on state forest land in the Boardman River Valley. It became the first "pathway" in a soon-to-grow system of non-motorized state forest trails in the northern two-thirds of Michigan.

Bonner, who passed away many years ago, admitted at the time that the concept of a cross-country ski trail was a bit new for him—he was not a skier. But with guidance from the Forestry Division landscape architect and a recreation specialist in the Lansing

office, he was able to locate and lay-out the first—and perhaps most-actively used—of all the State Forest pathways.

Bonner's task was to find an area where trail users could enjoy a scenic, natural area away from the noise of highways. He explored his forest area and found a place that surpassed the architect's guidelines, in an area within the Boardman River watershed. The site connected with one of many small lakes, and was named the Muncie Lake Pathway. It became one of the most popular Nordic ski trials and just as popular with warmseason hikers.

Additionally, the area's forests drape the heights overlooking the Boardman River. The cluster of small lakes are also popular with winter ice anglers, and varied wildlife wintering here offer birding and photography opportunities.

This Pathway has since been linked with the National North Country Trail, a federal

The state's Pure Michigan website, **michigan.org**, lists 324 cross-country ski trails. Or, speak to a knowledgeable Michigan Travel Counselor at 888-784-7328, M–F, 9 a.m. – 5 p.m.

recreation trail that runs from New York to North Dakota.

Last winter, at a meeting of the Michigan Outdoor Writers Association at Ranch Rudolf near Traverse City, several members had a chance to explore the Muncie Lake Pathway on skis. The cold, clear-blue-sky day also brought out a number of local area skiers from the Traverse City Hiking Club for a day on "skinny skis."

In past years, the DNRE Forestry Division has funded ski trail grooming, however, funding cuts and a reduction in staff time brought an end to that. Local skiers we talked to on the trail say the Pathway is now being groomed by the hiking club.

There are now many state forest pathways in the northern Lower and Upper Peninsulas. Three decades of use have proven that Bonner's keen eye for fitting the trail to the landscape in a way that brings the skier or hiker into close contact with the forest's scenic beauty was right on target.

It was that same ability to "fit the use with the need" that brought him another challenge—to set up trails, primitive camping areas, and overall recreation opportunities in the area that has become known as the Sand Lakes Quiet Area, a six-square-mile enclave of forest and lakes. Opened to provide another foot-travel adventure for hiking and primitive backpacking, the area's "quiet" designation was threatened when an oil and gas well-pumping station was opened within the area's boundaries.

The pumping units were loud when running, and recreationists were quick to protest the noise within the designated "quiet" area. But Bonner managed to solve the conflict by getting the pumping unit operators to install a series of baffles that muffled the sound so it could not be heard over most of the area unless someone was up-close.

With his efforts to provide places for the recreationist, hiker, skier and those who seek "peace and quiet," Bonner established Michigan's first-ever forest pathway.

Give a tip of the cap when your skis hit the snow on the Muncie Lake Pathway this winter in memory of Dan Bonner, truly a pioneer of the Michigan State Forest pathways system.

Maps of Muncie Lake Pathway and Sand Lakes Quiet Area are available from the DNRE office at 970 Emerson, Traverse City, MI 49684.



We've been waiting all year for this.

For the cool weather to come.

For the leaves to fall from the Aspens.

For the flurry of wings and the rush that follows.

The gear is packed. The dog is pacing by the back door.

Eight million acres of public land and one of the best hunting states in the country are just waiting on us.

Our favorite season is now open in Pure Michigan.



Slaying Energy Vampires with Smart Strips

s children, most of us were told to turn off the TV when no one was in the room to keep from wasting energy. But with today's TVs, turning off the set doesn't save as much energy as you think. "Off" doesn't really mean off anymore.

Several devices found inside your home are commonly referred to as "parasitic loads," "phantom loads," or "energy vampires"—consuming electricity even when switched off. Phantom loads can be found in almost every

room, but a favorite "coffin" is your entertainment center.

Most TVs today slowly sip electricity while waiting patiently for someone to press the "on" button. They also use energy to remember channel lineups, language preferences, and the time. Cable or satellite boxes, VCRs, DVD players and DVRs also use energy when we think they're turned off.

Studies show that in an average home, 5 percent to 8 percent of electricity consumption stems from phantom loads. To put that in perspective, the

average North American household consumes roughly 10,800 kilowatt-hours (kWh) of electricity per year. If you estimate that 6.5 percent of your total electricity consumption comes from phantom loads, the amount drained by these vampires equals about 700 kWh annually—or \$70 every year.

So, how can you tell which devices are okay to leave plugged in and which need to have a wooden stake driven through their hearts?

Identify Plug Parasites

Microwave ovens and alarm clocks, which use relatively small amounts of standby power, are acceptable to leave plugged in. A digital video recorder (DVR) uses a fairly significant amount of power when turned off, but if you record programs frequently you will want to leave it plugged in.

You don't have to worry about unplugging items with mechanical on/off switches, such as lamps, hair dryers, or small kitchen appliances like toasters or mixers—they don't draw

any power when turned off.

How do you slay other energy vampires? Try plugging household electronics like personal computers, monitors, printers, speakers, stereos, DVD and video game players, and cell phone chargers into power strips. Not only do power strips protect sensitive electronic components from power surges, you can quickly turn off several items at once. (Routers and modems also can be plugged into power strips, although they take longer to reactivate.)

Smart Strips Equal Easy Savings

Power strips, however, are often hidden behind entertainment centers or under desks and forgotten. A better solution may be found in "smart strips."

Most smart strips feature three outlet colors, each with a unique task. The blue outlet serves as a control plug, and is ideal for a heavily used device like a TV or computer. Anything plugged into red outlets stays on—electricity to these receptacles never cuts off—making them perfect for satellite boxes or other appliances that need constant power.

The remaining outlets, generally neutral or green in color, are sensitive to current flowing through the blue outlet, so turning off the TV or computer cuts power to them as well. Some smart power strips can be made even smarter with timers or occupancy sensors that determine when to cut power to various devices.

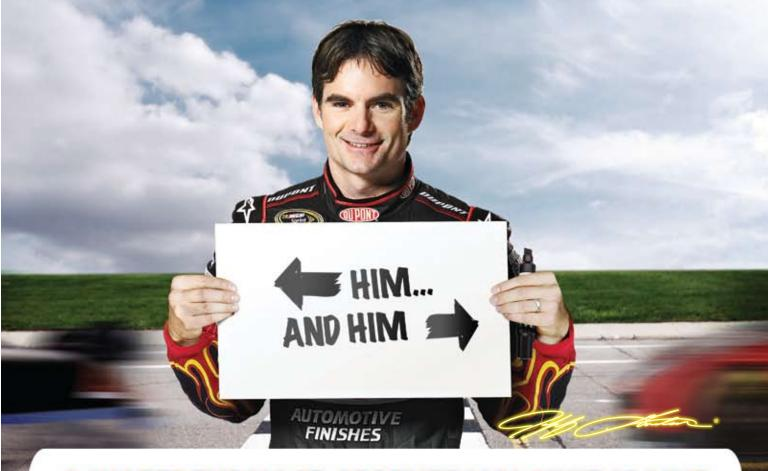
Smart strips are available online or at specialty electronic retailers and generally cost \$20 or more depending on their size. Payback generally can be achieved in under one year, depending on the type of equipment the strips control and how often they are used.

Maybe our parents asked us to turn the TV off because vampires, phantoms and parasites haunted their electric bills. These days, smart strips can chase these load monsters away from your home—and your pocketbook.

Brian Sloboda is a program manager specializing in energy efficiency for the Cooperative Research Network, a service of the Arlington, VA-based National Rural Electric Cooperative Association.



Power strips are an easy way to turn power off to several items without unplugging devices one by one.



A WATERFURNACE GEOTHERMAL UNIT IS LIKE TAKING TWO CARS OFF THE ROAD

(Sorry, you can't pick which two...)

Jeff Gordon's office is a bit more extreme than most. It's hot. It's loud. You don't want to know what he spends on gas. So when Jeff gets home, he wants to be comfortable without spending a fortune on fuel. That's why when it was time to decide how to condition his house, Jeff chose a WaterFurnace geothermal heat pump. A WaterFurnace geothermal system uses the clean, renewable energy stored in your backyard to save up to 70% on heating, cooling and hot water. It's the environmental equivalent to planting an acre of trees or taking two cars off the road. It's good for the environment, it's great for your budget and thanks to a 30% federal tax credit, now is the best time to act. Visit waterfurnace.com for more information and to find a local dealer.

YOUR LOCAL WATERFURNACE DEALERS

Bad Axe B & D Heating (989) 269-5280

Berrien Springs WaterFurnace Michiana (269) 473-5667

Big Rapids Stratz Heating & Cooling (231) 796-3717

All-Temp Heating (989) 673-5557

Charlevoix Ballard's and Great Lakes Plumbing & Heating (231) 547-1035

Chebovgan Jim's Handyman (231) 627-7533 Carsonville

Certified Temperature Innovations (810) 300-7748

S & J Htg & Clg (517) 669-3705

Gaylord Family Htg & Clg (989) 732-8099

Grand Rapids

Montgomery Htg & Clg (616) 459-0261

Adams Htg & Clg (231) 873-2665

Harbor Springs Ballard's and Great Lakes Plumbing & Heating (231) 526-6859

Home Experts (800) 457-4554

Lapeer Porter & Heckman (810) 664-8576

Michigan Center Comfort 1 Heating / Lenawee Heating (517) 764-1500

Mount Pleasant Walton's Htg & Clg (989) 772-4822

Muskegon Geofurnace Htg & Clg (800) 922-3045

Ballard's and Great Lakes Plumbing & Heating (231) 347-3900

Palms

Lakeshore Improvements (989) 864-3833

Traverse City Geofurnace Htg & Clg (231) 943-1000

D&W Mechanical (231) 941-1215

Webberville Applegate Home Comfort (800) 377-2272

Zeeland Mast Heating (616) 772-2252





waterfurnace.com | (800) GEO-SAVE

Help for 'Shut-down' Learners

'mon, admit it. There's just something about the sight of a big yellow bus that conjures up an air of anticipation. No matter how old I get, it's hard to forget the first-days-of-school feelings, when friendships renewed, milestones were passed, and anything seemed possible in a new year of learning.

Except, for some children—and their parents—the light of expectancy has dimmed. They hope, but they've been disappointed many times over. Something hasn't connected for these kids, and they are becoming increasingly discouraged about learning even the basic skills of reading and writing. Eventually, they shut down, refusing to crack a book and sending the entire household into an escalating frenzy of tension and frustration.


School psychologist Richard Selznick, Ph.D., calls these kids "shut-down learners," and has evidence that as many as 40 percent of all American children experience such problems. Unfortunately, Dr. Selznick says, the educational system is often at odds with the shut-down learner's style, which requires more hands-on learning than is common in most schools.

"If you have a shut-down learner you are in for a really tough time unless you identify and address your child's special learning needs," says Selznick, whose book "The Shut-Down Learner: Helping Your Academically Discouraged Child" offers parents techniques they can use to help their children succeed in school and life.

"Shut-down learners are oftentimes incredibly talented and misunderstood. Their self-esteem is so beaten down and their sense of shame and defectiveness runs so deep that they cannot overcome these emotions."

If this scenario fits a child you love, Selznick offers the following tips, just in time for a new school year.

Plan for Quiet Time: Establish regular times when the TV is off and everyone commits to reduce the amount of electronic interruptions. Agree there will be no texting, instant messaging or video game playing (even if the child has no



homework). Encourage children to work around the dining room table rather than scattered around the house.

Serve as Consultant: One parent should remain available as a "consultant," doing quiet work at or near the table, too, helping to set the tone.

Turn Down the Heat: Answer questions as they arise, and avoid yelling or pecking at your child about their homework. Tone down your reactions to homework situations. Stay calm as most consultants would, and help with problem-solving.

Adopt a Matter-of-Fact Posture:

Adopt more of this type of posture in your interactions around homework. Try: "I know you wanted to go to the mall tomorrow night, but until I see some effort on your part, I'm not so willing to go." Try not to be so invested in the results. Seek natural consequences for the child.

Keep Perspective: Homework and school battles can really debilitate a family. Find ways of keeping a sense of balance. For example, set aside regular game nights and plan for fun times (even if homework is not done). Let the child choose the activity. Try not to let school problems set the tone for the entire household and all of your interactions.

Trust Your Gut: If you believe your child is experiencing difficulties at school, listen to yourself. Don't wait, or accept such oft-used statements as, "You know how boys are," or "She'll grow out of it." Act on your feelings by checking out your concerns. If the school is denying any services, perhaps consult a competent

person outside of school with whom you feel comfortable, to assess your child.

"The start of the school year gives you a chance to start over and approach the year with a spirit of renewal," says Selznick, who sees plenty of reasons for families to hope. He has seen shut-down learners go on to become high-

level business executives, engineers, artists, surgeons, and more.

"There are shut-down learners who make it to the other side and are enjoying very productive, satisfying lives."

Is Your Child a "Shut-down Learner"?

Richard Selznick, Ph.D., author of "The Shut-Down Learner: Helping Your Academically Discouraged Child," urges parents to watch for these signs:

- A sense that the child is increasingly disconnected, discouraged and unmotivated (shut down)
- Fundamental skill weaknesses with reading, writing, and spelling, leading to lowered self-esteem
- Increased avoidance of school tasks, such as homework
- Dislike of reading
- Hatred of writing
- Little to no gratification from school
- Increasing anger toward school

Selznick says shut-down learner style becomes increasingly apparent in the upper elementary grades. But parents can learn to recognize these early warning signs, as early as kindergarten:

- ▲ Difficulty with learning letters
- Trouble playing rhyming games
- ▲ Difficulty following directions
- Resistance to early reading activities and instruction

16 Michigan Country Lines

CHRISTMAS DELIVERY GUARANTEED!

1-866-768-6571 • www.bradfordexchange.com/10204

OUR FOREVER Love DIAMOND RING

HAND-SET WITH A DOZEN
GENUINE DIAMONDS

PERSONALIZED FREE—
YOUR NAMES TOGETHER FOREVER

HAND-CRAFTED IN SOLID STERLING SILVER

Let the Beauty of Your Love Surround You

They say that love makes the world go 'round. Now comes a dazzling expression of forever love created just for the two of you in a unique new jewelry creation—the Our Forever Love Diamond Ring.

Exquisite Craftsmanship... Exclusive Design...


This contemporary "spinning" ring is hand-crafted of solid sterling silver and features diamond pavé borders that go all around the ring—a dozen sparkling diamonds in all! The center band of the ring is elegantly engraved with the two names of your choice on both the front and the back. AND it spins, revealing the names as you turn the ring. Plus the interior band features delicate cutout hearts—another symbol of your forever love.

An Exceptional Value... for a Limited Time

Stylish and romantic, this striking ring is an outstanding value at \$129*, payable in 4 easy installments of \$32.25. The ring is available in whole and half sizes from 5-12 and is backed by our 120-day guarantee. This is a *limited time offer* so don't miss out! To reserve your ring, send no money now; just mail the Reservation Application today!



Arrives in a custom
presentation case along with
a Certificate of Authenticity



To find your size, using the guide, place one of your rings on the chart and match a circle with the inside of your ring. Whole & half sizes 5-12 are available. If your ring size falls between two circles, order the half size in between.



A Personalized Design Exclusive from The Bradford Exchange



CENTER BAND <u>SPINS</u>
TO REVEAL NAMES

www.bradfordexchange.com/10204

MITED-TIME OFFER	RESERVATION APPLICATION			SEND NO MONEY NOW						
	В	RA	DF		RD	IE EX		HA	NG	Æ
	P. O. I	Вох	806·	Moi	rton	Grov	/e, IL	600)53-0	806
Tession & Matthe	YES. Plea	ase re	serve	my r	ing w	ith th	ie nai	nes i	ndicat	ted.
Control of State of S	Ring Size_		_			Maxi	mum o	f 8 char	acters ea	ach
	Name #1									
Shown actual size	Name #2									
We must receive your initial payment by 12/17/10 to		_								
guarantee Christmas delivery. Call 1-866-768-6517 or visit	Mrs. Mr. N	1s		Na	me (Ple	ease P	rint Cle	arly)		
www.bradfordexchange. com/10204.	Address									
Plus \$8.98 shipping and ervice. Sales subject to	City				;	State		Zip	o	

E-mail (optional)

service. Sales subject to product availability and order acceptance.

©2010 BGE 01-10204-001-BI0

01-10204-001-E73191

Jennifer Hansen



1 sm. can mandarin oranges, drained 1/4 c. sliced almonds, toasted

Dressing:

1/2 c. less 1 T. oil (light olive oil is okay) 1 T. sesame oil

1/3 c. vinegar (any flavor works well)

1/2 c. sugar

1/2 c. chopped onion

salt and pepper to taste

Layer spinach, berries and oranges in a large bowl. Place all dressing ingredients in blender and blend until smooth. Toss salad with dressing and almonds just before serving.

Jen Rekuz, Detroit, June '03

Rio Grande Squash

5-8 yellow squash, peeled and sliced in 1/4-inch rounds

3 T. minced onion

4 T. butter

1 ½ c. grated cheddar cheese

1-10 oz. can Ro-tel® tomatoes and green chilies, drained

salt and pepper to taste

2 T. butter, melted

1/3 c. Ritz[®] cracker crumbs

In a skillet, cook squash and onion with 4 tablespoons butter until tender; drain. In a 2 quart casserole, combine squash, cheddar cheese, tomatoes, salt and pepper. Drizzle melted butter over all and top with crumbs. Bake at 350° for 30 minutes or until hot and bubbly. (Add 1 lb. of cooked, ground chuck for a tasty main dish.)

Mary Ann Frazee, Baldwin, March '03

Banana Oatmeal Cookies

3/4 c. butter or margarine

1 c. white sugar

1 lg. banana mashed

3/4 t. cinnamon and 1/4 t. nutmeg

1 t. salt

1/2 t. baking soda

1½ c. rolled oats

1/2 c. chopped nuts

1/2 c. raisins

1 1/2 c. flour

In a large bowl, mix all ingredients together. Drop by teaspoonfuls onto a lightly greased cookie sheet. Bake at 350° about 10 minutes until light brown.

Dorothy Richards, Mancelona "Recipes for All Seasons" Cookbook 1984



The recipe section in Country Lines has always been our readers' favorite part of the magazine. And, why not? After all, they're your neighbors' recipes, shared as if you were all at a giant neighborhood potluck supper. Over the past 30 years, readers have sent us an estimated 10,000 of their favorite recipes. We published the best of those in the magazine or on our website, countrylines.com/recipes. This month, we're sharing some of our favorite recipes from all those we've published. Share and enjoy.

Swedish Meatballs

1 lb. ground beef 1/4 lb. ground pork 1½ c. bread crumbs 1 c. milk

2 eggs

1 med. onion, finely chopped

1 ½ t. salt

1/4 t. allspice

1/8 t. nutmeg

1/8 t. cardamom

1/8 t. pepper

1 10-oz. can beef or chicken broth

1/2 c. cream or sour cream

3/4 t. dill weed

3 T. butter or light olive oil

Mix all ingredients together except broth, cream, dill weed and butter. Shape into small balls and brown in butter or olive oil. Add broth, cream and dill weed. Cover and steam for 1 hour.

> Elisabeth Anderson, Germfask "Recipes for All Seasons" Cookbook 1984

Aunt June's French Onion Soup

6-8 c. thinly sliced onions 1/4 c. butter or margarine

4-5 10½-oz. cans condensed beef broth

1 soup can of water

2-3 t. Worcestershire Sauce

1/8 t. pepper

sliced Mozzarella cheese French bread or croutons

In a large pot, melt butter; add onions and cook until tender, about 20 minutes. Transfer all pan contents to a crock-pot. Add broth, water, Worcestershire sauce and pepper. Cover and cook on low for 4-6 hours. Place a piece of toasted French bread or croutons in the bottom of each bowl. Add soup and top with grated mozzarella cheese.

For stove top method: Cook onions in butter in a heavy stockpot. Add broth, water and seasonings. Bring to a boil and let simmer 30-45 minutes. Serve with bread or croutons and cheese.

Janice Kessler, Sault Ste. Marie, Sept.' 04

Pumpkin Chili

4 T. vegetable oil

1 c. chopped onion
2 c. chopped red bell pepper

3 cloves garlic, finely chopped

2 lb. ground turkey

4 14-oz. cans diced tomatoes, undrained

1 29-oz. can pure pumpkin

2 15-oz. cans tomato sauce

1 15-oz. dark red kidney beans, drained

1 15-oz. light kidney beans, drained

1 15-oz. black beans, drained (optional)

2 4-oz. cans diced green chilies

1 15-oz. can whole kernel corn

1 15-oz. can chicken broth

2 T. chili powder

2 t. ground cumin

2 t. salt

1 t. ground black pepper

1½-2 c. water, optional

Heat vegetable oil in a large saucepan over medium-high heat. Add onion, bell pepper and garlic; cook, stirring frequently for 5-7 minutes or until tender. Add turkey; cook until browned. Drain. Add tomatoes with juice, pumpkin, tomato sauce, beans, chilies, corn, chili powder, cumin, salt and pepper. Bring to a boil. Reduce heat to low, cover and cook, stirring occasionally, for 30 minutes. Add water to thin to desired thickness. Serve with shredded cheddar cheese and saltine crackers or scoop style tortilla chips. Serves 8-10.

Jennifer Hansen, Mason, May '05

Honey Oatmeal Bread

1 c. boiling water
1½ c. rolled oats
1/3 c. honey
1/4 c. butter
1 T. salt
2 pkgs. dry yeast
1/2 c. warm water
2 eggs
4½-5 c. flour
1 c. sour cream

Combine boiling water, oats, honey, butter and salt; stir until melted. Add sour cream; cool until lukewarm. Dissolve yeast in 1/2 cup warm water. Add yeast, eggs and 2 cups flour to oat mixture; beat until smooth. Add enough flour to make a stiff dough. Knead until smooth and elastic. Place in a greased bowl; cover and let rise 20 minutes. Divide dough in half; shape each half into a loaf. Place into 2 greased loaf pans. Cover with plastic wrap and refrigerate 12-24 hours. When ready to bake; remove from refrigerator and let set

at room temperature for 10 minutes. Bake at 375° for 40-45 minutes. Remove from pans; cool on racks.

Janice Thompson, Martin, Oct. "09

Fudge Truffle Cheesecake

1½ c. vanilla wafer crumbs 1/2 c. confectioner's sugar 1/3 c. baking cocoa 1/3 c. melted margarine 3 8-oz. cream cheese, softened

1 14-oz. can sweetened condensed milk

2 c. melted chocolate chips

4 eggs

2 t. vanilla

1 c. chocolate chips

Combine wafer crumbs, confectioner's sugar, cocoa and margarine; mixing well. Press into the



bottom and 1 inch up the sides of a 9-inch spring form pan. Beat cream cheese in a large bowl until fluffy. Gradually add condensed milk beating until smooth. Beat in melted chocolate, eggs, vanilla and chocolate chips; mix well. Spoon over prepared crust. Bake at 300° for 65 minutes until center is set; chill. Garnish if desired. Refrigerate leftovers.

Mary Decremer, Rapid River, Feb. '06

Swiss and Bacon Salad

2 c. torn iceberg lettuce 2 c. torn Romaine lettuce 4 oz. Swiss cheese, cut into 2x½-inch strips 1 sm. red onion, thinly sliced 1/2 c. salad dressing or mayonnaise 2 T. sugar

10 slices bacon, crisply cooked and crumbled In a small bowl, combine mayonnaise

In a small bowl, combine mayonnaise, sugar and bacon. This will be thick. Refrigerate 1 hour to blend flavors. In a large bowl, combine salad ingredients. Just before serving, mix dressing with salad and toss until well coated. Makes 4-6 servings.

Mary Ann Schultz, Scottville, Feb. '05

Jalapeño Pepper Appetizers

10 medium-sized, fresh jalapeño peppers 4 oz. cream cheese, softened 10 strips bacon, halved

Cut peppers lengthwise and remove seeds, stems and center membrane. Stuff each half with 2 teaspoons cream cheese. Wrap each with bacon and secure with at toothpick. Place on broiler rack coated with cooking spray. Bake at 350° for 20-25 minutes or until crisp.

Bette Savage, Bad Axe, October '03

Sweet Potato Biscuits

1 c. mashed, sweet potatoes
2/3 c. milk
4 T. melted butter
1 1/4 c. flour
3 1/2 t. baking powder
2 T. sugar
1/2 t. salt

Combine sweet potatoes, milk and melted butter. Sift together dry ingredients; add to mixture stirring to make a soft dough. Turn out onto a floured board and toss lightly until outside looks smooth. Roll out to 1/2-inch thick. Cut with a floured biscuit cutter. Place on a greased baking sheet. Bake at 450° for about 15 minutes.

Betty Vanderkolk, Grand Rapids, May '03

Fancy Meatloaf

3 lbs. ground chuck, kept cold
1 lb. pork sausage, kept cold
3 eggs
1/2 c. chopped green pepper
1/2 c. chopped onion
2 c. fresh breadcrumbs
2 sticks kielbasa
1 can tomato soup
4 strips bacon
2 T. BBQ sauce
salt and pepper

Combine ground meats, eggs, green pepper, onion, salt, pepper and bread crumbs. Place half



of the mixture in a shallow baking dish. Flatten to loaf size. Slice kielbasa lengthwise and place two lengths on loaf about an inch apart. Add 1/2 of the remaining meat mixture to the loaf. Top with two kielbasa lengths. Top with the remaining meat mixture and shape into a loaf. Combine BBQ sauce and tomato soup. Pour over loaf and top with bacon strips. Bake at 350° for 1 1/2 hours or until done. Serves 10-12.

Paula Brousseau, Bellaire, April '04

Send in your recipes! If published, you'll receive a free kitchen gadget. Send in: your SAUSAGE recipes by Dec. 10, BUDGET-FRIENDLY recipes by Jan. 10, and CHEESE recipes by Feb. 10. Mail to: Country Lines Recipes, 2859 W. Jolly Rd., Okemos, MI 48864; or email jhansen@countrylines.com.

** Be Winter Wise ** Home Heating Assistance Programs • 2010–2011 Season

The Michigan Public Service Commission and the state's regulated gas and electric companies, including rural electric co-ops, are encouraging senior citizens, low income, and unemployed utility customers to "Be Winter Wise" if faced with high bills they cannot pay this winter. "Winter Wise" customers will be protected against loss of their utility service. Following are the provisions of home weatherization and house heating assistance programs, and special provisions for customers with medical emergencies.

Program: Winter Protection Plan Contact: Your Local Utility Company

Income Guidelines 2010–2011			
# in Household	150% Poverty Guide Maximum Income		
1	\$16,245		
2	21,855		
3	27,465		
4	33,075		
5	38,685		
6	44,295		
7	49,905		
8	55,515		
Add \$5,610 for each additional member.			

Note: All seniors 65+ are eligible regardless of income. Customers are responsible for all electricity and natural gas used. At the end of the protection period, participants in the plan must make arrangements with their utility company to pay off any money owed before the next protection period.

Program: Home Heating Credit Contact: Mich. Dept. of Treasury

# Exemp.	Max. Income	# Exemp.	Max. Income
_ 1	\$11,929	4	24,272
2	16,043	5	28,387
3	20,158	6	32,500

Program: Earned Income Credit Contact: U.S. Treasury Dept... Internal Revenue Service

Michigan Department

of Treasury

Program: Crisis Assistance Program

Contact: Local Michigan Department of Human Services (DHS)

Program: Low-Income **Home Weatherization**

Contact: Local Community Action Agency

Program: Medical Emergency **Protection**

Contact: Local Utility Company

Program: Shut-off Protection for **Military Active Duty**

Contact: Local Utility Company

The Winter Protection Plan protects eligible senior and low-income customers from service shut-offs and high utility bill payments during the winter months (Nov. 1-Mar. 31). You may enroll between Nov. 1 and March 31. If you are an eligible low-income customer, your utility service will remain on from Nov. 1 through Mar. 31, if you:

- pay at least 7% of your estimated annual bill each month, and
- make equal monthly payments of 1/12 of any past due bills.

When the protection period ends (Mar. 31), from April 1 through Oct. 31, you must begin to pay the full monthly bill, plus part of the amount you owe from the winter months when you did not pay the full bill. Participation does not relieve customers from the responsibility of paying for electricity and natural gas usage, but does prevent shut-off during winter months. You qualify for the plan if you meet at least one of the following requirements:

- you are age 65 or older,
- you receive Department of Human Services cash assistance, including SSI,
- you receive Food Stamps,
- you receive Medicaid, or
- your household income is at or below the 150% of poverty level shown in the Income Guidelines chart (see chart at left).

Senior citizen customers (65 or older) who participate in the Winter Protection Plan are not required to make specific payments to ensure that their service will not be shut-off between Nov. 1 and March 31. However, seniors are encouraged to pay whatever they can during the winter so they will not have large, unmanageable bills when the protection ends.

You can apply for a Home Heating Credit for the 2010 tax year if you:

- meet the income guidelines listed at left,
- · you own or rent the home where you live in Michigan, or
- you qualify based on alternate guidelines including household income, exemptions, and heating costs.

If you qualify, you may receive assistance to help pay for your winter heating bills. Forms are available in January wherever tax forms are provided, or from the Michigan Dept. of Treasury (800-367-6263, or michigan.gov/treasury). The Home Heating Credit claim form must be filed with the Michigan Dept. of Treasury by Sept. 30, 2010.

The Earned Income Credit (EIC) is a refundable federal income tax credit for low-income working individuals and families who meet certain requirements and file a tax return. Those who qualify will owe less in taxes and may get a refund. Even a person who does not generally owe income tax may qualify for the EIC, but must file a tax return to do so. If married, you must file jointly to qualify. File Form 1040 or 1040A and attach the EIC.

If you were raising a child in your home in 2010, you may also be able to boost each paycheck during the year with Advance EIC. Get form W-5 from your employer or call 800-TAX-FORM (800-829-3676).

You may claim a **Michigan earned income tax credit** for tax year 2010 equal to a percentage of the federal earned income tax credit for which you are eligible. See the 2010 MI tax booklet.

State Emergency Relief Program (SER): You do not have to be a client of the DHS to apply. This program is available year-round, subject to the availability of funds, to assist low-income households that have a heat or electric shut-off notice or a need for deliverable fuel. However, if you receive a DHS cash grant, you may vendor part of that grant towards heat and electric bills. Contact your local DHS or call the Home Heating Hotline, 800-292-5650.

You may be able to receive help with weatherizing your home to reduce energy use if you meet low-income eligibility guidelines (see income guidelines above) and funding is available. Weatherization may include caulking, weatherstripping, and insulating. Contact your local Community Action Agency for more information.

You are protected from service shut-off for nonpayment of your natural gas and/or electric bill for up to 21 days, possibly extended to 63 days, if you have a proven medical emergency. You must provide written proof from a doctor, public health or social services official that a medical emergency exists. Contact your gas or electric utility for more information.

If you or your spouse has been called into active military duty you may apply for shut-off protection from your electric or natural gas service for up to 90 days. You may request extensions. You will still be required to pay, but your utility company will help you set up a payment plan. Contact your utility service provider.

20 Michigan Country Lines

A Gardener's Wish List

Five great gift ideas for the gardener in your life.

ith another garden season gone, it's a good time to think about what tools you'll need to grow your best garden ever next year. I contacted a few gardening friends, including a couple of experts, to see what they wanted or recommended for a holiday gift for the gardener in your life (or for yourself). What I got was a wish list for practical, necessary and innovative garden fare. Perhaps some of these ideas will help you complete your shopping this year.

Neil Moran is author of the tips booklet, "Store to Garden: 101 Ways to Make the Most of Garden Store Purchases." Visit http://tinyurl.com/2377rkv, or neilmoran.com.

Garden Kneeler®

Gardener's Supply

This is a great idea for anyone in need of some physical assistance in the garden. In addition to arms that help you kneel on a built-in cushion, it can

be flipped over and made into a chair with adjustable height.

Recommended by George Africa, owner of the Vermont Flower Farm in Marshfield.



CobraHead®

CobraHead, LLC
You can't beat the
CobraHead weeder for
"down in the dirt" gardening.
It weeds, cultivates, scalps,
edges, digs, furrows, plants,
transplants, de-thatches, and
harvests with ease.
Recommended by Kathy
Purdy, who lives in upstate
New York and is author of the

popular blog, "Cold Climate

Gardening.

Wood vs. Fiberglass

A couple of the products on our wish list are available with your choice of a wood or fiberglass handle. Deciding which is better is kind of like the proverbial "paper or plastic" question at the supermarket – the answer to which is better may be just as elusive.

I've used both types of handles over a number of years and it's really a coin toss. Fiberglass is good because it does't wear out like wood, and you can leave it in the rain without feeling guilty. However, it can break off where the handle joins the tool, relegating it to the dumpster. If a wooden handle breaks, there is the possibility of fixing it.

Ace Scuffle® Stirrup Hoe

Ace Hardware

A regular hoe does a good job of moving and smoothing soil, but it doesn't cut through weeds so well, leaving the upper arms aching. This hoe slices through weeds, leaving the soil in place.

Recommended by Sheila Bergdoll Stevenson of Pickford.



Dramm® Watering Can

Dramm Corporation
Some watering cans aren't worth the plastic they're made of. Quite often the seams split or the spout breaks off. The Dramm brand of watering cans, however, are arguably the best on the market.

Recommended by Janet Moran Stack, an art teacher in Livonia.

Super Shovel®

Wolverine Products
This innovative take on the traditional garden shovel has some menacing teeth at the end for penetrating stubborn soils. It slices through roots, rocky soil and even baked clay.

Recommended by Sheila Bergdoll Stevenson of Pickford.



Humidifiers Cool Air, Energy Bills

ost people suffer during winter from overly dry air in their homes. Since the indoor humidity level drops or increases gradually as seasons change, the variation in these levels may not be noticed. These changes throughout the year are a function of the region of the country, so always check with local experts for specific advice.

Properly humidified indoor air is not only comfortable and healthy for your family, but it can reduce your winter heating bills.

Room humidifiers typically use less energy than a 100-watt lightbulb. Many models have built-in humidistats that automatically switch the unit on and off, so they consume even less electricity than listed on the unit's nameplate.

There is a cooling effect when the water from the humidifier evaporates, so running the humidifier will actually cool a room's air slightly. This is the same evaporation process (perspiration)

of moisture from your skin that makes you feel cool as water changes from liquid to vapor (gas). However, the heat generated from the humidifier's electricity usage offsets the slight cooling effect.

Just like sweating outdoors on a lowhumidity day can make you feel cool, the same process occurs indoors in dry air. The amount of moisture evaporation from your skin is greater when the indoor air is excessively dry, so you may actually feel chilly when the indoor air temperature is high enough for comfort. The evaporation of your skin's moisture can also dry your skin, make you itch, and irritate sinuses.

Running a humidifier helps you save energy by reducing the chilling effect of the evaporation of skin moisture. By properly humidifying the air, you can feel comfortable at a lower room temperature. This allows you to set the furnace thermostat lower and you should end up saving much more energy than the humidifier uses.

Depending on your specific climate, you should be able to save 1 percent to 2 percent on your heating bills for each degree you lower your furnace or heat pump thermostat setting.

The proper type of room humidifier depends on your family's needs and the size

and room layout of your house. One or two room humidifiers are generally enough for a reasonably airtight, energy efficient home. Older, leaky houses may need more or larger-capacity models. Humidity in the indoor air tends to naturally migrate throughout the house. Cooking, bathing and washing clothes and dishes also adds a significant amount of moisture to the room air. Often they add too much in specific rooms, such as bathrooms.

For daytime use, an evaporative type of humidifier is effective and the least expensive to buy. These models use a wick material which has one end submerged in a water reservoir and naturally draws water up from the reservoir. There is a fan inside the humidifier that draws room air through the wick, where it evaporates into the air stream.

Evaporative humidifiers are easy to keep clean, which is important to minimize mold and microbe growth in the wick. Some wicks are treated with an antimicrobial substance. Evaporative models usually have a three-speed fan. The high-speed setting can be noisy, so this may not the best option for a bedroom. The low-speed setting on some models is quiet enough not to interrupt sleep.

If your children tend to get colds, a warm mist humidifier is a good bedroom choice. These models boil water to create water vapor, and the steam is mixed with room air before it comes out so it is not too hot. Germ-free models include a UV (ultraviolet light) purifier chamber to further sanitize the air flowing through it. These include a humidistat and use about 260 watts of electricity.


Another design uses ultrasonic waves to create water vapor mist. These are the most energy efficient, using about 50 watts of electricity. A very quiet fan blows the mist into the room. I choose a Vicks® ultrasonic humidifier.

The following companies offer freestanding humidifiers: Essick Air, 800-547-3888, essickair.com; Holmes, 800-546-5637, holmesproducts.com; Hunter Fan, 800-448-6837, hunterfan.com; Kaz, 800-477-0457, kaz. com; and Lasko Products, 800-233-0268, laskoproducts.com.

Have a question for Jim? Send inquiries to: James Dulley, Michigan Country Lines, 6906 Royalgreen Dr., Cincinnati, OH 45244 or visit dulley.com.



The room air flows through a wet wick inside this evaporative humidifier to add moisture to the air.



Endangered Gem Disappearing

Tanzanite is found in only one remote spot on Earth, and it's 1,000 times rarer than diamonds. Experts say the mines will soon run dry forever, but today you can own more than 1 carat for Better Than FREE!

Time is running out. Geological experts predict the world's supply of tantalizing tanzanite will disappear in a matter of just a few years. Maybe sooner. High-end retailers are raising prices on this rare stone. And gem dealers are in a mad scramble to secure their claim before it's too late. Let them scramble.

Our buyer recently secured a huge cache of beautiful rare tanzanite, the precious stone loved for its vivid violet-blue color. Today you can own over 1 carat of this rare stone (1,000 times rarer than diamonds) in our spectacular Tanzanite Cluster Ring with a suggested retail of \$795

> for only \$95. Want to learn how to get this magnificent ring for Better Than Free...read on.

> Order the exclusive Tanzanite Cluster Ring (1 1/5 ctw) for \$95 and we'll give you a \$100 Stauer Gift Coupon. That's right. You pay \$95 and you get the Tanzanite Ring AND \$100 toward your next Stauer purchase. This is our impossible Better Than FREE offer.

It started with a lightning bolt. One strike set the African plains on fire and uncovered a secret that was buried for more than 585 million years. Tanzanite naturally occurs in only one place on Earth: Tanzania's remote Merelani Hills, in the shadow Mount Kilimanjaro.

World's most endangered gem. Top-quality tanzanites can often fetch higher prices than diamonds. But, once the last purple gem is pulled from that remote spot beneath Kilimanjaro, that's it. No more tanzanite.

Reserve your piece of gem history. If you go online right now, you'll find one of the largest retailers selling tanzanite rings for well over \$2,000 each. Ridiculous. Instead, you can secure your own piece of limited-edition tanzanite history at the right price.

Better Than FREE and Guaranteed. Our Better Than **FREE** offer is so consumer friendly that we have earned an A+ Rating with the Better Business Bureau. But, why a \$100 Gift Coupon with your \$95 purchase? It's simple. We want you to come back to Stauer for all of your jewelry and watch purchases. If you are not 100% delighted with your ring, send it back within 30 days for a full refund of the purchase price. Just remember that the odds of finding this stone at this price ever again is like waiting for lightning to strike the same place twice.

JEWELRY SPECS:

- 1 ¹/₅ ctw tanzanite
- Rhodium-layered .925 sterling silver setting
- Ring sizes 5-10

Tanzanite Cluster Ring (1 1/5 ctw)—\$795 \$95 + S&P PLUS

*Better Than FREE—Receive a \$100 Stauer Gift Coupon with the purchase of the Tanzanite Cluster Ring. Call now to take advantage of this limited offer.

1-888-870-7339

Promotional Code CTR211-01 Please mention this code when you call.



Stauer has a Better Business Bureau Rating of A+

Stauer® 14101 Southcross Drive W., Dept. CTR211-01 Burnsville, Minnesota 55337

www.stauer.com

one of the circle diagrams. Her ring size is the circle that matches the inside diameter o the ring diagram. If her ring falls

USING THE RING SIZE CHART

Place one of her rings on top of

SIZE

SIZE

SIZE

SIZE

Wolverine Joins Small Nuclear Reactor Development

olverine Power Cooperative is one of 12 generation and transmission electric cooperatives in the B&W mPower™ Consortium. Participating utilities are working together to promote the development of B&W mPower small modular nuclear reactors.

The smaller units would generate 125 megawatts of electricity, much less than most nuclear plants in operation today. They would be manufactured in factories and shipped to plant sites by barge, rail or truck.

"Nuclear power, as we know it today, is not practical for Wolverine," says Dan DeCoeur, the co-op's vice president of power supply. "A small nuclear reactor approach, however, could work for a utility of Wolverine's size and give us a new option for meeting our members' future power supply needs."

The goal with a modular approach is to develop plants using standard and repeatable design and construction processes. Utilities interested in the units would have a high level of confidence in project cost estimates.

The B&W mPower reactors would be installed below ground for added security, and power plant sites could be designed to accommodate an initial reactor, followed by additional units. The reactors would generate clean electricity with near-zero emissions, and used fuel would be stored in a spent fuel pool for the life of the reactor or an estimated 60 years.

Consortium members will have input in the design process for the B&W mPower units and access to design, economics and licensing information. The group will seek partial funding for the development effort from the U.S. Department of Energy.

"This program is just getting off the ground," DeCoeur explains. "We plan to evaluate, on a regular basis, our participation in the consortium and its applicability for us and our members."

If development succeeds, the consortium is looking at the first B&W mPower units coming on-line in 2020.



Conceptual drawing of a B&W mPower™ nuclear reactor design.



Conceptual drawing of a single B&W mPower nuclear reactor module inside its own independent, underground containment.



Conceptual drawing of six B&W mPower nuclear reactors configured as a 750-megawatt nuclear power plant.

"...One of the most promising areas is small modular reactors (SMRs). If we can develop this technology in the U.S. and build these reactors with American workers, we will have a key competitive edge."

U.S. Secretary of Energy Steven Chu in a
 Wall Street Journal Op-Ed piece, March 23, 2010

24 Michigan Country Lines

Your Ideas Make New Bill Format Even Better

our suggestions and comments continue to help us improve our energy bill format, making it more readable and useful to you.

Earlier this year, a member focus group helped us re-design the bill form to be more user-friendly as we switched to a new printing vendor. The change also allowed us to store each bill as a small PDF file so the bill image is consistent whether you are mailed a paper copy or read it online through our eBill web page. Our member service representatives now see exactly what you're seeing, which makes it easier to answer your questions.

Since the re-design, member comments led us to add a line for "Total Amount Due" in the top right message panel, making that amount clear someplace other than the bill stub, which is usually removed for payment. That area also now shows the amount and date of the last payment received.

In the center of the bill detail area, we added a summary line, "Total Current Charges Without Operation Roundup,"

helping you sort the current month's energy use and charges from other charges and credits

At your request, we also added two areas on the back of the bill stub for you to use in changing your address or phone number, or to sign up for automatic credit/debit card payments.

eBill Has the Same Information

All this information is now available in the same format when you create an eBill log-in at homeworks.org. eBill lets you check and pay your current bill, or check your account history.

There's even a self-service area for you to request an address change or other account service without waiting for business hours.

And, you can sign up for our easy-to-use autopay program, whether you use a credit/debit card or have the payment taken automatically from your savings or checking account each month.

All these services are free, giving you extra

value for your co-op membership.

Try Autopay for Convenience

There are many reasons to sign up for our automatic bill payment plan, in which your bank electronically transfers your payment on the due date.

First is convenience—you no longer have to hunt down your checkbook, the bill and its envelope, and a stamp, and make sure to mail your payment at least five days before the due date.

Autopay also eliminates inflation as postage prices go up, and makes sure you never pay a late fee.

It saves paper, mailing and handling costs from our office to you, and automates processing your payment. Since we're a member-owned co-op, that's a good thing because lower costs help us keep your electric rates stable.

To sign up for autopay, just give us a call at 800-862-8232, or sign up through eBill at homeworks.org.

Thank You!

As a result of your participation in your local co-op's Energy Optimization programs, we have achieved significant energy savings for Michigan, including:

- Approximately 22,500,000 kilowatt-hours of electricity
 Equivalent to eliminating the CO₂ emissions from the electricity use of more than 1,960 homes for one year, according to the U.S. Environmental Protection Agency.
- Approximately \$2,483,349 in electric costs

More rebates will be available beginning January 2011. Visit michigan-energy.com for details.

You must be a co-op member with a home or business in Michigan to participate in Energy Optimization programs. For a complete list of participating utilities, visit www.michigan-energy.org.

www.michigan-energy.org
877.296.4319
3474 Alaiedon Parkway; Suite 600 Okemos, MI 48864

Learn about our programs at michigan-energy.org • Questions? 877.296.4319

BUSINESS OPPORTUNITIES

BE IN BUSINESS FOR YOURSELF – Not by yourself. Full training and support provided. jcaruso.theonlinebusiness.com

FINANCIAL

HOMEOWNERS 62 OR OLDER – With an FHA government-insured "Reverse Mortgage," can use the equity in their home with no monthly payments. Call James Harry, 231-972-8898.

Classified ad rates:

- ▲ \$3 per word (\$30 min.), including ALL business, agent and broker ads
- ▲ \$1.50 per word (\$15 min.) for co-op members running nonbusiness ads

Each initial, group of figures, phone number, abbreviation, e-mail address and website address counts as one word. Hyphenated and slashed words count as two or more words. Ads are subject to editor's approval and editing. For member rate, attach your mailing label. To pay by credit card, include card number, exp. date, address related to the card and signature with ad. M/C or VISA only, please indicate which. Send your printed or typed ad and check made payable to MECA (advance payment required) by 15th of month prior to publication to: Country Lines, 2859 W. Jolly Rd., Okemos, MI 48864, or email jhansen@ countrylines.com.Call 517-351-6322, ext.201.for more information. No classifieds accepted by telephone. Also, place order online at countrylines.com, and ads will be posted for no extra charge (until the next issue of the magazine is published).

MISCELLANEOUS

BECOME AN ORDAINED MINISTER – Correspondence study. Founded in 1988. Free information. Ministers for Christ Outreach, 7549 West Cactus Rd. #104-207, Peoria, AZ 85381. ordination.org

MICHIGAN CALENDARS – Beautiful imagery. \$7.50 each or \$6 each for 3 or more. \$5 flat fee shipping, each address. 877-432-7539. farleycalendars.com

FREE BOOKS/DVDs – Soon the "Mark of the Beast" will be enforced as church and state unite. Let the bible reveal. The Bible Says, POB 99, Lenoir City, TN 37771.888-211-1715 thebiblesaystruth@yahoo.com

OUTDOORS

GARY'S STUMP GRINDING – Cheaper by the dozen. 800-870-3871 or 231-587-9296.

NEW AND USED WOOD BOILERS – 888-825-0808. comfortableheating.com

REAL ESTATE

U.P., CURTIS – 3-bedroom, walkout basement in subdivision. 350 feet wooded road frontage, deeded lake access, large garage, hot tub and lounge rooms. 906-586-9479.

200 FEET WATER FRONTAGE – Morley Pond fishing, Morley, Ml. 313-386-0924.

TRAVERSE CITY HOME – Located on Silver Lake's desirable Brakel Point Drive. 3-bedroom, 2-bath, 1,768 square feet, set on a wooded lot.Priced as it sits nearly completed at \$129,000. 269-208-7655.

100 ACRES – 1 mile south, 3 miles west of Hesperia, Ml. Farm land, gravel and woods. Enough gravel to pay 10 times what it's worth. House, barn and 4 outbuildings, underground shelter. \$300,000. 956-412-9757.

WANTED

BUYING OLD WOODEN DUCK – Goose, fish, decoys. 248-877-0210.

WANTED JOHN DEERE LX188 – Lawn tractor for parts. Defective engine not a concern. 231-258-2624.

#1 Value. Escorted Tours Since 1952.

Call 1.800.CARAVAN for free 28 page info guide.

Or, visit us online at Caravan.com.





2-for-1 Book Sale!



VIEW FROM THE TOP

A collection of Jim Hough's columns from the past 10 years in *Michigan Country Lines*.



ON THEIR OWN
POWER The only book
to tell the Michigan electric
co-op story, from their birth
in the 1930s. Filled with

first-hand testimonials and experiences of the

people who blazed the trail for electric co-ops. Written by Ray Kuhl, former general manager of the Michigan Electric Cooperative Association.

Includes tax and shipping. No substitutions.

Book Order Form Also

Also order on countrylines.com/store

Name (please print)	
Address	
City/State/Zip	
Phone	
NUMBER OF BOOK SETS:	x \$6 =
Credit card payment:VISA Mas	terCard
Account #	
Name on Card	Exp. Date



Join other Farmers for an Alaskan Farm Tour & Cruise

WITH GREAT ALASKA STATE FAIR VISIT



14 days from

(add \$299 tax & port charges)

Call for low-cost airfare prices. Space is very limited and will sell out fast! \$100 deposits are due now to reserve your tour.

Departs August 30, 2011

Travel to the agricultural community of Palmer and visit a local farm and Palmer Botanical Gardens. Enjoy a visit to the Great Alaska State Fair, where you view monster-sized vegetables. Board the Alaska Railroad for your scenic journey to **Denali National** Park and overnight. Then on to Anchorage and Seward before boarding the Holland America "Ryandam" for a seven-night cruise on the inside passage and Glacier Bay, with stops in Haines, Juneau and Ketchikan. From Vancouver, transfer to Seattle for overnight and city tour.

For information, reservations and full itinerary, call:



YACATIONS (800) 888-8204





TOLL 1-877-201-8882 www.DRleafvac.com



Never have to buy fuel — oil, gas, kerosene, wood — ever again!



Hydro-Sil is a high performance individual room heating system that allows you to control your home heating cost by replacing old and inefficient heating. It can replace or supplement your electric heat, gas or oil furnace and woodstoves.

A one-time purchase that will last a lifetime: inside the heater is a sealed copper chamber filled with a harmless silicone fluid designed for heat retention qualities. The fluid is quickly heated by a varying amount of micro-managed proportional power. This exclusive technology greatly increases energy efficiencies.

Check ■ MasterCard ■ Visa ■ Discover

1-800-627-9276 www.hydrosil.com

Hydro-Sil, P.O. Box 662, Fort Mill, SC 29715

Your Benefits with Hydro-Sil:

- Zone controlled heating cost with Hydro-Sil
- No service contracts. Lifetime warranty.
- Safe, complete peace of mind
- Clean, no fumes, environmentally safe
- U.L. listed
- No furnaces, ducts, or chimneys
- Preassembled ready to use
- Portable (110V) or permanent (220V)
- Whole house heating or single room

Contact us today for info and FREE catalog!

220 VOLT PERMANENT	Approx. Area to Heat	S&H	Discount Price	Qty.
8' 2000 w	250-300 sf	\$25	\$319	
6' 1500 w	180-250 sf	\$25	\$289	
5' 1250 w	130-180 sf	\$25	\$259	
4' 1000 w	100-130 sf	\$18	\$239	
3' 750 w	75-100 sf	\$18	\$189	
2' 500 w	50-75 sf	\$18	\$169	
Thermostats	 Call for option 	ns & exa	act heater n	eeded.
110 VOLT PORT (Thermostat in		S&H	Discount Price	Qty.
5' Hydro-Ma	x 750-1500 w	\$25	\$229	
3' 750 w – Silicone		\$18	\$179	
Heavy-Duty 240v		\$25	\$329	
Total Amour	nt			

Name		
Address		
City		
MasterCard, Vis	a or Discov	er Account Information:
Acct #		
Expiration Date_		

Efficiency and Conservation: Green Energy

he surveys completed for HomeWorks earlier this year helped us determine our member-owners' satisfaction levels and perceptions of our service attributes, as well as their attitudes regarding the environment, energy efficiency and renewable energy.

Last month, we focused on members' perception of climate change issues, including how much they are willing to pay on their monthly electric bills to support any additional investment in renewable energy technologies.

This month, we're focusing on the other "green" solution—helping members use energy more wisely.

"Our member-owners are definitely doing

what they can to use energy more wisely and to cut any wasted energy out of their monthly bill," says energy advisor, Nick Rusnell.

"When we asked what measures they took last year to reduce their energy bill, only 15 percent reported they hadn't done anything," Rusnell explains.

Most measures taken last year were low-cost or no-cost solutions, such as turning off lights and appliances when not in use, or installing compact fluorescent lights (CFLs).

When asked what measures they plan to take next year, however, almost one-half said they don't plan to do anything.

"Members are doing a good job of making the small changes," Rusnell continues, "but they're not willing or able to make

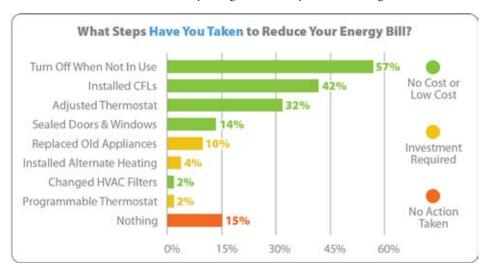
investments to improve their homes' energy efficiency."

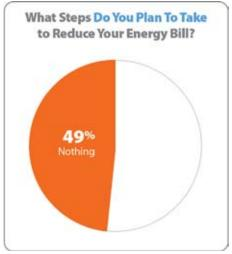
How HomeWorks Is Helping

The HomeWorks Energy Optimization program is designed to help you save on your energy bills by making energy efficiency investments at home.

The first step is to take a *free* online home energy audit to identify cost-saving opportunities (homeworks.org/audit). Then, depending on the audit results, you may want to take advantage of Energy Star® rebates or other incentives.

Visit homeworks.org/SaveEnergy to learn more about our Energy Optimization programs.





High School Students: Teen Days/Youth Tour, Scholarship Applications Due March 15

rea students interested in free travel opportunities or help with college costs should visit homeworks.org after Jan. 1 for information on several popular HomeWorks Tri-County programs: Teen Days, Youth Tour, and Touchstone Energy scholarships.

Michigan Electric Cooperative Teen Days is open to 16 and 17-year-olds enrolled in a public, charter or home school within the co-op's service area. Two students will get \$50 savings bonds for their winning essays, and up to four students will attend Teen Days in late April. You'll learn about electric co-ops, energy efficiency, and safety and careers, with hands-on demonstrations and guest speakers employed at Michigan's electric co-ops.

From Teen Days, two outstanding students will be selected to travel to Washington, D.C., in mid-June for one expense-paid week of touring historic sites, meeting members of Congress, and learning more about leadership.

Seniors are eligible for one of two \$1,000 Touchstone Energy scholarships, awarded on a combination of merit and need to students served by HomeWorks Tri-County. We also offer two adult education scholarships of \$250 each.

Applications for these programs are due March 15; check the January *Country Lines* for details, and look for application forms and complete rules online at homeworks. org, or call Jayne Graham at 517-647-1252 (jayne@homeworks.org).



HomeWorks Tri-County members have used Co-op Connections Card pharmacy benefits

2,363

times, saving

\$**53,669.98**

Access to Your Tank and Meter

Make it easy for us to serve you safely...

hen your propane tank was installed, we made sure there was access to the tank and regulating equipment for deliveries, service and maintenance.

However, over time, access to the propane system may have had obstructions placed in the path of our delivery personnel or meter readers.

These obstructions can be a hazard for our staff, so please take a moment to make sure there is a clear path for deliveries and service personnel—as well as emergency responders—to your propane system at all times.

Please keep your driveway cleared during the winter months, wide enough for our truck to make propane deliveries.

Cars and light trucks may be able to pass over the snow without getting stuck, but propane delivery trucks are eight feet wide, and can weigh over 30,000 pounds when loaded.

They will break through the snow and ice and

get stuck more easily than your own vehicle. To avoid propane service interruptions, always keep your driveway cleared for deliveries.

Our drivers' main focus is to make deliveries efficiently without causing any damage to your property or their delivery vehicle. It actually benefits everyone if the delivery trucks do not have downtime because of an unplowed driveway or a tree branch causing damage to the vehicle and requiring repairs.

Never put a lock on your tank, as an emergency responder may need to shut the gas supply off. Also, if you landscape around your tank or put up a fence, always leave easy access.

With your help we can provide a safe, convenient supply of propane throughout the year. If you have any questions regarding access to your tank or related equipment, please contact me at 877-574-2740.



Randy Halstead Propane Manager

To learn more about propane service from HomeWorks, call 877-574-2740 or visit homeworks.org

HomeWorks Tri-County Propane is a wholly-owned subsidiary of HomeWorks Tri-County Electric Cooperative.

Do you know the

9 Crucial Questions

you need to ask your propane company?

By asking your propane supplier the **9 crucial questions** found in our **FREE report**, you'll discover how much you *really* pay for service, and how to choose a company that will give you the **best value**. We'll even include contact information for 12 of our competitors so you can call and compare for yourself.





Get a copy of the FREE REPORT by visiting www.homeworks.org/9questions or calling 1-877-574-2740

Thanks Giving

his is the month of America's holiday. Sure, we celebrate the U.S. on July 4th, but not the same way we celebrate 'us' on Thanksgiving. On other holidays, we are expected to give gifts, send cards or make a lot of noise. But on Thanksgiving, our most-traveled holiday, we make the extraordinary effort to gather as family, traveling great distances to get together for a day or two to share a meal (and its leftovers). We make a big deal about the turkey, dressing and pumpkin pie. But is it about the food or the sharing?

The first Thanksgiving, at Plymouth Colony in Massachusetts in 1621, celebrated the bounties of the fall harvest. Now, we've got food galore in more guises than those first celebrants could ever have imagined. The staggering array of boxes and cans that line the shelves and frozen sections of every Meijer, Walmart, Kroger, Spartan and convenience store in Michigan is downright intimidating. This explains why it takes me so long to get out of the store when I just go for milk and bananas, but end up with a cartful of 'food' I shouldn't be eating. You know what I mean.

Apparently, this isn't the first time in human history that we've overeaten. In his entertaining new book, "At Home, A Short History of Private Life," Bill Bryson recounts the excessive eating that existed among the well-to-do in 18th-century England. Queen Anne grew so big she couldn't use the stairs. A trapdoor was "cut in the floor of her rooms at Windsor Castle through which she was lowered, jerkily and inelegantly, by means of pulleys and a hoist to the state rooms below."

We were in Chicago a few weekends ago to visit our son Jon, see the sights, and enjoy the city's terrific restaurants. In the most unpretentious restaurants you will find amazing meals cooked to perfection, and at reasonable prices. Dressed up or down, everyone seems to be "eating out." Chicago is a feast for the masses.

Yet, around the corner you'll find a homeless man or woman begging for change.

In this city of plenty, and across the

country, many people don't get enough to eat, or if they do, it is the worst kind of food—the kind that makes them full but doesn't nourish the body. And that kind of eating simply magnifies their health problems as they grow older, adding to the cost of health care for everyone.

According to a recent national study by Feeding America, over 1.1 million Michigan residents relied on assistance from food banks last year, a record-setting number. Think about it: More than one out of 10 residents in our state don't get enough food.

Since the last hunger study in 2006, demand for food assistance has increased by 81 percent in food pantries, 75 percent in soup kitchens, and 56 percent in shelters.

Nearly 200,000 different individuals receive emergency food assistance each week; nearly one-half are children and the elderly. They often must choose between paying for food, utilities or housing – all this while we're surrounded by an orgy of edible stuff.

If you want to help, your local food bank is a good place to start.

Regional food banks collect, store and distribute millions of pounds of surplus vegetables, fruit and other grocery items to more than 2,500 local agencies serving Michigan's 83 counties. The outlets include food pantries, soup kitchens, homeless shelters, hospices, domestic violence shelters, Head Start and after-school programs, half-way houses, and group homes for people with mental illnesses.

You can find out which services are available in your area on the Food Bank Council of Michigan website at fbcmich.org, which is made up of member regional food banks.

One thing that might help people avoid this kind of food crisis in the future is to teach them how to make their own nutritious meals from the food available. And yet, that is exactly the kind of training we are cutting out of our middle and high school curriculums. What used to be called "Home Economics" or, more recently, "Life Skills," is now being cast aside in favor of more computer work.

I suppose we should expect parents to

teach those do-it-yourself skills to their kids, but with so many parents now forced to work full-time to make ends meet, how many can do it?

It is sad that more and more students graduate from high school and strike out on their own knowing so little about food and how to make a decent meal. Later on they find out how valuable that training can be.

A former student wrote a letter in October to my wife, Barbara, who just retired as a teacher:

"After hearing about your retirement, I will admit I was a little sad, even though it's been seven years since I've taken one of your classes at Mason Middle School. I never realized how important all of those lessons were until I found myself an independent, struggling, poor college student. Even my first couple of years here away from home I depended on others to prepare my meals, wash my dishes and, with the help of loans, pay for most of my expenses. It was not until this year, moving into my own place where I'm responsible for everything I do, I've found myself reverting to my days in your classroom—preparing healthy meals, learning how to sew, even using corrected grammar in papers I write.

The other day I ripped a hole in my favorite pair of jeans. Thanks to you, I was able to fix them myself. Thank-you for teaching us how to sew, cook healthy meals, do our own dishes and laundry, use proper grammar, waltz, and be courteous and respectful. Thank-you for going above and beyond your job as a teacher."

Maybe teaching our kids how to eat healthily is the way out of our food crisis, which seems to be about having too little *and* too much.

Until we come to our senses, please think about your local food bank this holiday season and throughout the year.

Thanks for joining us.



Mike Buda, editor emeritus of Country Lines, learned how to cook from his mother and how to take chances in the kitchen from his father. Email Mike at mbuda@countrylines.com or comment on his columns at countrylines.com/column/ramblings/



Rates will more than double. American Metal Roofs offers a permanent solution and guaranteed energy savings!

he latest projections for increases in home energy rates over the next ten to twenty years are quite sobering. Homes that currently pay \$250 per month could end up paying \$1000 or more per month for home energy by 2020.

Energy Costs are Going Through the Roof. Literally!

Failing asphalt roofs are an expensive drain on home energy consumption, especially heating and cooling costs. Today's asphalt roofs typically fail after just ten to twelve years. A failing roof could mean leaks in the attic resulting in wet insulation, causing reduced R-value and higher energy bills. Even if your roof is not leaking, moisture escaping from bathrooms, dishwashers, and washing machines can get trapped in your insulation. And damp ineffective insulation means your home's energy is literally going right through your roof.

Act Now & Start Saving! Solving Problem #1: Roof Leaks

The best way to save home energy is a permanent roofing solution, such as a beautiful and guaranteed American Metal Roof. American Metal Roofs are guaranteed to be leak free for as long as you own your home. An American Metal Roof is beautiful and guaranteed energy efficient. For photos, Home Energy Guarantees and customer testimonials, please visit www. AmericanMetalRoofs.com.

Solving Problem #2: Ventilation

Moisture has to have a way out of your attic. That's why American Metal Roofs created the exclusive Hi-Flow Ridge Vent. With the highest net free area of any roof vent on the market, the Hi-Flow Ridge Vent means your

attic will finally get the proper amount of airflow to allow insulation to dry out and do its job. And a dry attic is a healthy and mold free attic.

Solving Problem #3: Heat Loss

American Metal Roofs can also offer an additional layer of energy savings in your attic with HeatBarrier XP Reflective Foil Insulation. HeatBarrier XP blocks radiant heat loss in winter and heat gain in summer. That means lower energy bills year 'round. Guaranteed!



Using HeatBarrier XP and Hi-Flow ridgvents, a home can reduce its energy consumption substantially. Preventing rising energy bills.





Join us for an

OPEN HOUSE EVENT

at our new Portland facilities



Our Portland operations center has a long history of friendly, convenient service. Stop in Dec.11 between 9 a.m. and noon to see how we've made it even better.

The office and former generating plant are newly renovated to make use of energy-efficient heating, cooling and lighting technologies. We were also able to connect the office building to our operations building, providing a safer workplace under one roof.

We reconfigured our drive-up window approach for added safety and moved the night deposit box under the new drive-up canopy to make after-hours payments more convenient for you. The lobby was enlarged and updated to accommodate the many members who stop in weekly to pay bills or ask questions, and our parking lots were improved with better lighting and access.

Tours start from our front lobby at the east entrance. Light refreshments will be provided.